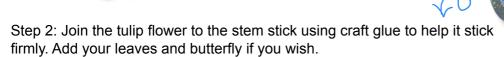


Instruction to make Mothers Day Craft Activity

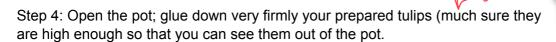


Step 1: Prepare the tulip flower. This has three parts-the flat part (base) and the outer two parts. Fold the two outer parts to achieve a 3 dimensional effect. Decorate these and glue then to the base.



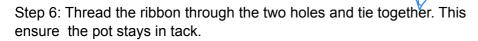


Step 3: Glue down your "Happy Mother's Day" wishes to the front of the dpot.





Step 5: Decorate inside the card



ENJOY!!! Alexa Kambouropoulos

